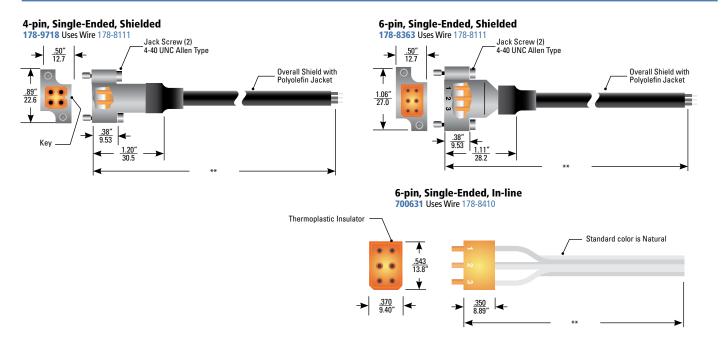
JR is a series of subminiature high voltage cable assemblies that are ideally designed to interconnect low power, mini-TWTs to a power supply in Radar or Electronic Countermeasure (ECM) systems. Since their introduction, these high contact density assemblies have also found applications in laser systems, photomultiplier detection systems, night vision systems, Space instruments and other applications where high voltage in a small package with a highly, flexible cable harness is required.

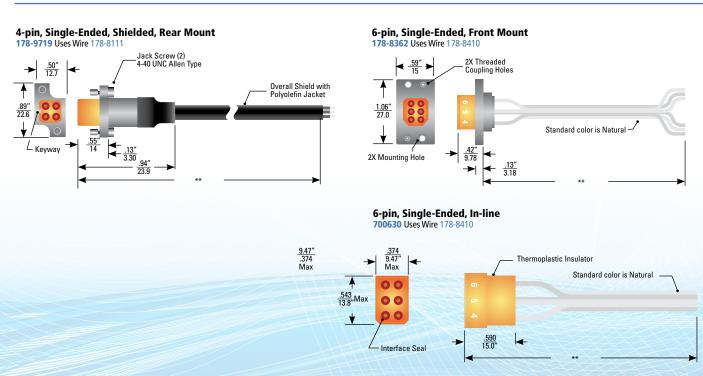
JR Series connectors are only available as pre-assembled plug or receptacle cable assemblies. Each assembly is wired with Teledyne Reynolds' Ready-to-Bond™ etched FEP or silicone coated, FEP cable. A braided shield or NOMEX® woven jacket is optional. The insulator is a thermoplastic on both the plug and receptacle, but the Advanced Interface Seals™ contained in the receptacle are silicone. The receptacle and plug bodies are nickel plated aluminum.

### **PLUG CABLE ASSEMBLIES**

(Dimensions shown as in/mm)



#### RECEPTACLE CABLE ASSEMBLIES

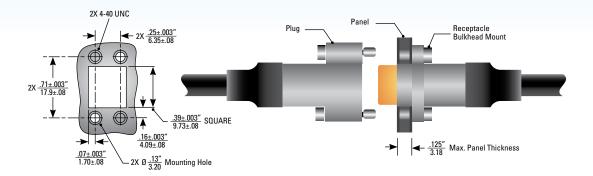


**05** Rev. 01-082016

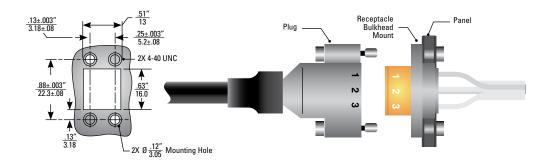
### PANEL CUTOUT DIMENSIONS AND MOUNTING EXAMPLES

(Dimensions shown as in/mm)

4-pin



### 6-pin



## **SERIES SPECIFICATIONS**

Series	Voltage Rating (kVDC)	Altitude Rating (ft)	Operating Temp. (°C)	Current Rating (Amp)	Receptacle Insulator Material	Plug Insulator Material	Coupling Style	Coupling Nut Material/ Finish		Recept. Contact Material/Finish (Pin)	Wire Type	Wire Insulation	Braid Termination		Test Voltage @ Sea Level (kVDC)
JR	6	70,000	-55 to 125	1.6	Plastic	Plastic	Jack Screw	Al/Ni	BeCu/Au with CRES hood	Brass/Au	Shielded or Non- shielded	FEP	Crimp	9	N/A

# **WIRE SPECIFICATIONS**

(• = Same value as above)

Part#	Operating Voltage (kVDC)	Conductor			Insulation		Shielding			Jacket		Impedance	Attenuation dB/100 ft @	Capacitance pF/ft (Nom.)
T dit#		AWG	Strands	Plating	Material	ø in./mm	AWG	Plating	ø in./mm	Material	ø in./mm	Ω	400 MHz	@ 1 kHz
178-8111	18	24	19/36	SPC	Etched FEP	0.050 / 1.27	N/A	N/A	N/A	N/A	N/A	N/A	N/A	N/A
178-8410	•	•	•	•	Silicone Coated FEP	0.058 / 1.48	•	•	•	•	•	•	•	•

<sup>\*\*</sup>Cable Assembly Ordering Information: All cable assembly cable lengths are to be specified in inches only. For example, to order part number 178-6027 with a cable length of 10 feet 8 inches the cable assembly part number would be specified as 178-6027-128N.

• Note: Product numbers and specs subject to change without notice. • Products listed represent only a small selection of Teledyne Reynolds' products please visit www.teledynereynolds.com for the most up to date product information. • Contact Teledyne Reynolds' Engineering to discuss custom designs. WARNING: Connectors should NEVER be handled mated or unmated when voltage is applied.