Ruggedized PeeWee

New and Improved

Ruggedized PeeWee High Voltage Cable Assemblies



Overview

The Ruggedized PeeWee is the latest addition to Teledyne Reynold's proven PeeWee product family.

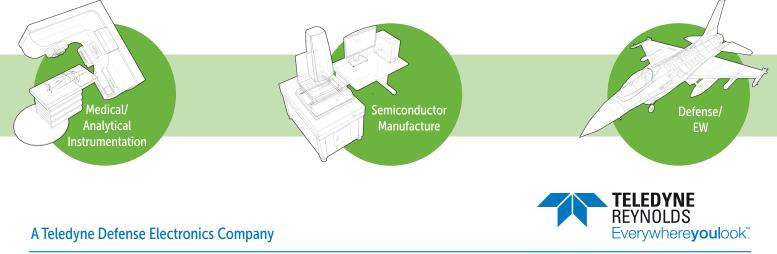
Building on decades of experience in small form factor, high voltage connectors, this new product line is based on the proven PeeWee connector interface and is fully compatible with all existing PeeWee push on product.

PeeWee Heritage:

- Produced for more than 30 years
- Over half a million shipped

Specifications

- 18 kVDC rated for ground level applications
 - 0-10,000 ft altitude
 - 10°C to 40°C operating range
 - o 100% screened at 24 kVDC, 10,000 ft
- 12 kVDC rated for high altitude use
 - o 0-70,000 ft altitude
 - -55°C to +125°C operating range
 - o 100% screened at 18 kVDC, 70,000 ft
- Ergonomically robust
- Military Grade mechanical shock and vibration resistant
- Easy to mate (<4 lb mating force)
- Salt fog tested for proven corrosion resistance



Technology, Tested, Trusted

Applications

- Commercial & defense TWT's
- High voltage power supplies
- Semiconductor manufacturing & inspection systems
- Analytical instrumentation
- Medical equipment

The Origin of a Legend

The Ruggedized PeeWee family is an enhanced version of Teledyne's classic PeeWee product line originally designed decades ago for high altitude, high voltage and defense electronic applications.

PeeWee's small form factor makes it ideal for weight and size sensitive applications. It utilizes Teledyne's proprietary Advanced Interface Seal design to maintain steady HV performance at high altitudes and under a robust range of harsh conditions (temperature, mechanical, etc.).

Dependable

100% of manufactured assemblies are subjected to the following tests:

- Dielectric Withstanding Voltage (DWV) at 18 kVDC, 70,000 ft simulated altitude
- Dielectric Withstanding Voltage (DWV) at 24 kVDC, 10,000 ft simulated altitude
- Circuit Resistance

Modularization

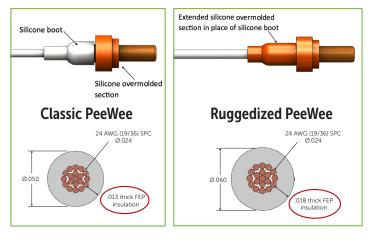
By using PeeWee connectors, it is possible to package or re-package a high voltage power supply into multiple modules which can be easily and reliably mated and unmated with one another. The packaging technique permits the pre-testing of individual modules as they are being manufactured and the ability to replace modules or perform routine maintenance in the field when necessary.



Ruggedized PeeWees are fully compatible with all existing PeeWee push on products

Ruggedized vs. Classic PeeWee

A more robust strain relief, more durable wire options and the proven PeeWee interface combine to make TRI's PWR series the clear choice when specifying 12 KVDC, unshielded high voltage connector options. The PWR series significantly reduces potential for stress or force induced failure during mating, or, damage done during installation.



Identification		Electrical			
Part Number	Surface Prep		Voltage Rating (kVDC)	Current Rating (A)	Resistance (Ω/1000 ft)
178-8524	Etched	Etched			
700717	Silicone coated			.8	23.6
178-8118	Nomex over etched		18.0		
178-5789	Nomex over silicone coated	Nomex over silicone coated			
	Mechanical		Construction		
Part Number	OD (in)		∕IIN Bend adius (in)	Conductor	Insulation
178-8524	Ø.060		.60	.60 .70 24 AWG	
700717	Ø.070		.70		
178-8118	Ø.050 (less nomex)		.60	(19/36) SPC	FCP
178-5789	Ø.060 (less nomex)		.70		

Note: Typically silicone coated wires are chosen when RTV or silicone based potting or over-molding will be applied; etched wires are typically chosen for applications where epoxy based encapsulants will be used.



New ruggedized PeeWees, like the legacy PeeWees shown on this TWT, are trusted for use in the most demanding applications.

Ruggedized PeeWee

How Can You Be Sure?

We're confident in the products we sell because we test them way beyond the limits we specify. The new Ruggedized PeeWee range has been evaluated thoroughly, to give you peace of mind that it will not fail you in even the most extreme of environment. We validate the design using multiple samples to establish performance levels with margin in the following categories:

- Insulation Resistance .
- Partial Discharge .
- **Connector Durability** .
- Thermal Shock .
- Vibration
- Shock .
- **Cable Retention** .
- Insertion/Extraction Force •
- Humidity
- Accelerated Life
- **Contact Retention**
- Corrosion
- **High Voltage Failure**

A full test report is available – contact us to see why we can stand behind our products with confidence -Technology, Tested, Trusted.



Cable Retention Testing




Accelerated Life Testing

Vibratior Testing



Shock Testing



Humidity





Technology, Tested, Trusted

Ruggedized PeeWee

2 WIRE TYPE

Wire

Designator

NC

2D

0D

9D

2F

0F

9F

ASSEMBLY LENGTH

4 P2 CONNECTOR

Wire Type Options are Listed in Table Below

Wire Description

Ø.060 FEP insulated 24

AWG, Etched surface

Ø.070 FEP insulated 24

AWG, Silicone coated

Ø.060 FEP insulated 24

AWG, Etched surface with

nomex jacket

Ø.070 FEP insulated 24

AWG, Silicone coated with

nomex jacket


Assembly Length is specified in inches with a 3 digit number. EXAMPLE: PWR-PS-NC018-PS is a double ended plug assembly

Length tolerance for all standard PWR assemblies is ±1.00 inches

P2 Connector can be same as P1 connector or "00" for flying lead

with Ø.060 etched FEP wire and lenth of 18 inches

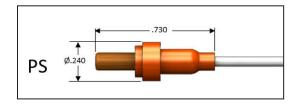
Ordering

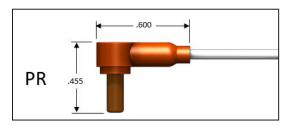


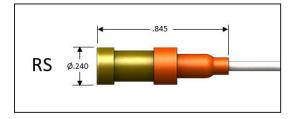
1 P1 CONNECTOR

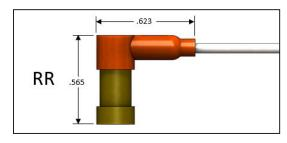
Available Connector Options are Defined Below

CONNECTOR DESIGNATOR	CONNECTOR DESCRIPTION		
PS	PLUG, STRAIGHT		
PR	PLUG, RIGHT ANGLE		
RS	RECEPTACLE, STRAIGHT		
RR	RECEPTACLE, RIGHT ANGLE		









Teledyne Reynolds 310.823.5491 | www.teledynereynolds.com 1001 Knox Street, Torrance, CA 90502

Teledyne Reynolds UK +44 (0) 1635 262 200 | www.teledynereynolds.co.uk Navigation House, Canal View Road, Newbury, Berkshire, RG14 5UR



Natural

Red

Black

White

Natural

Red

Black

White