QubeFlex

CubeSat/SmallSat/LEO Satellite Transceiver/Modem



Compliant with CCSDS & Intelsat Standards



Overview

The QubeFlexTM software defined modem has been specifically designed to provide high performance and reliable reception of transmissions from lowearth orbit Cubesat and smallsat devices. Growing commercial applications demand fast time to market and dependable comms.

The **QubeFlex** modem supports CCSDS telemetry, Intelsat and other common space transmission and packet standards. Forward error correction ensures data is protected against transmission loss. High data rates ensure maximum data can be received on each satellite pass.

The **QubeFlex** demodulator will acquire and remain locked to the signal even when faced with the largest Doppler frequency shifts caused by fast-moving low-earth orbit satellites. Demodulator output is formatted for convenient onward computer processing and storage.

In addition to supporting the standard carrier roll-off factors, the **QubeFlex** modem supports larger than normal roll-off factors to allow users to minimise the peak-to-average-power ratio of the generated waveform. This minimises distortion of the transmitted signal and thereby relaxes the design constraints for the smallsat transmission system, which are typically subject to extreme size, weight and power limitations.

The **QubeFlex** modem includes powerful onboard test equipment (spectrum analyzer and a constellation monitor), and is also capable of detecting satellite beacon transmissions, which removes the need for a separate beacon receiver.

Markets and Applications

- CubeSat & smallsats
- Low-earth orbit (LEO) satellites
- Earth & weather observation
- LEO space research projects
- Intelligence gathering
- Space telemetry

Features

- Data rates up to 50Mbps (CCSDS maximum is 50Mbps)
- Support for CCSDS telemetry & Intelsat standards including Viterbi/Reed-Solomon error correction & scrambling
- Modem is protocol agnostic but includes explicit support for CCSDS.
- Modulation includes 2.2 to 2.45 GHz S-band
- Supports other bands (including X) when used with external frequency conversion
- Doppler limits: ±700kHz, ±9kHz/s
- Demodulator output options: Ethernet (with optional timestamps & metadata) & EIA-530
- Q-NETTM Navigator network control application included as standard
- Our partners provide fully compatible onboard CubeSat transmission systems - please contact us for details




Photo courtesy of NASA

LEO/SmallSat Application: The QubeFlex modem may be used to communicate with LEO satellites such as the one pictured above, which was deployed by the International Space Station.

Why QubeFlex?

Our Flagship Software Defined Modem is Paradise Datacom's most innovative and flexible Satellite Modem to date

STATE OF THE ART

- Extended roll offs, up to 60%
- Modulation includes 2.2 to 2.45 GHz S-Band

SECURE

 SCPC is both secure, and with Paradise Modems, easy to provision

COMPATIBLE

- Supports CCSDS telemetry
- CCSDS compliant Viterbi & Reed-Solomon
- Compatible integrated Tx channel for test purposes
- Supports IF and L-band in one unit.



CONVENIENT

- Optional BUC power Supply reduces need for external equipment
- Built in Beacon Receiver, Spectrum Analyser and Constellation monitor

PRACTICAL

- 1U rack mount chassis
- Simple front panel control with back-lit LCD
- Intuitive web browser and Q-NET compatible
- Built in test tools, no need for expensive test equipment

EFFICIENT

- 5% spectral roll off, saving 15% bandwidth over the standard 20%
- Extended Doppler limits: +700kHz, +9kHz/s

WELL EQUIPPED



Transmitter Fast:

- Up to 50Mbps CCSDS
- Output power: IF 0 to -25dBm; Standard L-Band 0 to -40dBm

Interface Ports Convenient:

- 4 GB Ethernet ports, Layer 2 Bridge, Layer 3 router.
- Optional Serial EIA-530 interface
- Optional High-speed LVDS serial interface

RF StagesFuture Proof:

- Transmit and Receive speeds field upgradeable, only pay for the capacity you need now
- Extended L-Band Transmit coverage from 950 to 2,450 MHz
- Wideband IF 50 180MHz

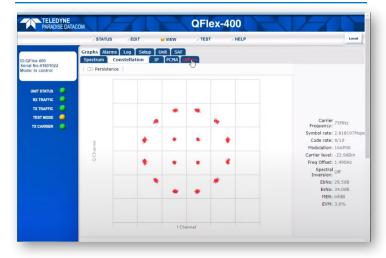
Receiver

Fast:

- Up to 50Mbps
- Extended L-Band receive coverage from 950 to 2,450MHz

QubeFlex Satellite Modem

Powerful Onboard Test Equipment



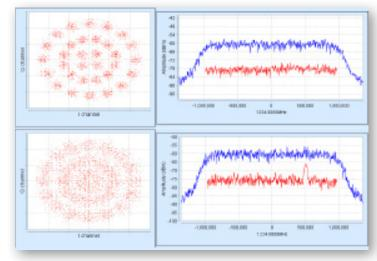
Constellation view: The Rx Constellation Monitor can be used to check for correct modem operation including checking for signal distortion and phase noise. The persistence mode is useful for showing any long-term effects due to phase noise and interference.

TELEDYNE SHADOSE DATACOM STATUS -EDIT VIEW TEST HELP Graphs Armin 120 Settup 10m Sar Sensis No.41801022 Model in control Ocardination IP PEAN dithers Spectrum Normal Mode 122 Select Carrier 756612 Frequency: TEST MODE Carrier 756612 Frequency: TEST MODE Carrier 756612 Frequency: Carrier

Spectral view: The Rx Spectrum Monitor is a powerful real-time spectrum analyser within the modem that is used to view the received signal spectrum. The monitor can not only display the wanted carrier but a Super Wide view allows checking for adjacent interfering carriers.

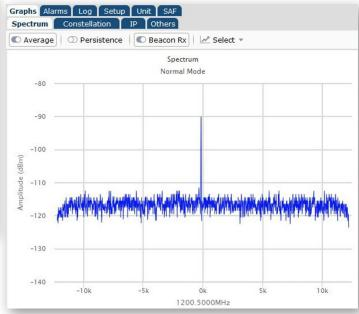
LinkGuard™ Interference Detection

Built-in Spectrum Analyser showing LinkGuard™ Signal-Under-Carrier interference detection without/with interferer present.

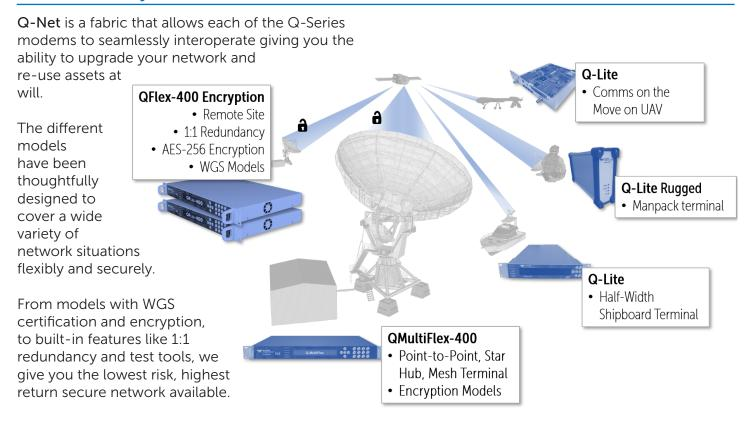


Beacon Receiver Function

QubeFlex detects satellite beacon transmissions down to very low signal levels. This helps with automatic antenna pointing and removes the need for a separate beacon receiver.



The Q-Net Family



The Paradise Family of Secure SCPC Modems

Paradise SCPC Modems			Point- to-Point	Mesh	Point-to-MultiPoint, Star, Hybrid		Features of Note	
					Hub	Remote Site		
Standard	1U 19" Rack	QFlex-400	√			✓	PCMA+ enhanced carrier overlay available	
		QMultiFlex-400	✓	√	✓	✓	Optional Embedded Hub Canceller	
		QFlex-400 P2MP	✓	THE RESERVE TO SERVE		V	Configured remote	
		QubeFlex	✓		Jan Jan		Small Sat/LEO - support for CCSDS	
		AXIOM-N	✓			✓	IP-centric modem	
Small Form Factor	Rack Mount Half Width	Q-Lite Half Width	√		0.0 0.0 0.0 0.0	✓	Mountable side-by-side in 1U rack space	
		AXIOM-C	✓				Compact IP-centric modem	
	Rugged	Q-Lite Rugged	✓			₩ 🗸	IP65 weatherproof outdoor modem	
		AXIOM-R	\checkmark			√	IP67 IP-centric modem	
	OEM Card	Q-Lite Card	✓			✓	For OEM integration	
		AXIOM-X	✓			✓	Our smallest modem	

All modem models except QubeFlex are also available as **encrypted models**, capable of TCP/IP packet payload encryption using symmetric AES with 256-bit keys. Note that these models are export controlled.

The QFlex-400, Q-Lite, Q-Lite Half Width and Q-Lite Rugged models are also available as WGS-certified models.

QubeFlex Satellite Modem Page 5 of 9

Main Specifications

Frequency L-band (standard): 950 to 2,450MHz (covering lower S-band also) (resolution 1Hz)

IF (standard): 50 to 180MHz (resolution 100Hz)

N-type connectors for Tx & Rx

Data Rates Standard: 2.4kbps to 2,048kbps

Options: 5, 10, 25, 50Mbps (CCSDS maximum is

50Mbps)

Symbol 2.4ksps to 40Msps

Rate Limits (CCSDS Tx Max: 24.9Msps Viterbi +RS)

Operating Modes

CCSDS (CCSDS 131.0-B-1) Viterbi & Reed-Solomon Intelsat (IESS-308) Viterbi & Reed-Solomon

Scrambling CCSDS (CCSDS 131.0-B-1) scrambler

Intelsat V.35 scrambler

Impedance 50Ω

Return Loss L-Band: 950MHz to 2GHz >16dB;

2GHz to 2.45GHz > 12dB

IF: > 18dB

Traffic Interfaces

Standard

4-port Gigabit Ethernet switch for IP traffic and user control of the modem); Automatic conversion of all demodulated data to UDP unicast/multicast packets, with optional timestamp and link metadata. Includes explicit handling of CCSDS, these and all other formats can also be output in a 'pass through' mode as generic IP. Output is compatible with various off-the-shelf IP packet capture tools for onward computer processing and storage

Serial EIA-530 Interface RS422, X.21, V.35 & RS232; 25-pin D-type female connector; maximum data rate for RS232 is 100kbps and for all the others is 10Mbps

and for all the of

High-speed Serial LVDS Interface In serial mode, the demodulator acts as a transparent pipe, with no attempt being made to interpret the data following the error correction stage. 25-pin D-type female connector; maximum data rate is 50Mbps

Test Facilities & Alarm Outputs

Built-in Test Tools As part of built-in web server: Rx constellation monitor; Rx spectrum analyser; **LinkGuardTM** Signal-Under-Carrier interference detection; beacon receiver function that provides automatic detection of satellite beacon transmissions; time graphs for key performance indicators (IP throughput, Eb/No, etc.)

Mechanical/Environmental

Size 1U chassis, 285mm deep excluding front panel

handles and rear panel connectors and fans

Weight 3kg

Power Supply 90 to 264VAC, 1A @ 100V, 0.5 A @ 240V, 47 to 63 Hz

Fused IEC connector (live and neutral fused); 48V DC

option

Compliance FCC, CE and RoHS compliant

Safety Standards

EN 62368-1:2014

Emissions θ Emissions: EN 55032:2015 Class A Immunity: EN 55032:2017

Operating Temperature

0°C to +55°C

Storage Temperature

Humidity

-20°C to +70°C (limits must not be exceeded)

95% relative humidity, non-condensing

Design & Production Facility Certification Both the design and production facilities are ISO9001 certified; the production facility is additionally AS9100

certified (giving parts traceability)

Modulator

Description

An integrated CCSDS TM (Telemetry) modulator - useful for bench/satellite test purposes.

Output Power (0.1 dB steps)

IF: 0 to -25dBm (0.1 dB steps) **L-Band** (0.1 dB steps):

0 to -40dBm (950 to 2,150MHz)
 0 to -30dBm (2,150 to 2,450MHz)

Demodulator

Input Range (dBm) IF minimum: -130 + 10 log (symbol rate) L-band minimum: -140 + 10 log (symbol rate) IF/L-band maximum: -68 + 10 log (symbol rate)

Doppler Limits

Frequency shift: up to \pm 700kHz Rate of change: up to \pm 9kHz/s

Frequency Sweep Width \pm 1kHz to \pm 255kHz (1kHz steps)

Maximum Composite +10dBm

Wanted-to-Composite

L-band: -102 + 10 log (symbol rate)

Rx Spectral Roll-off

Root-raised cosine filter provides choice of 5%, 10%, 15%, 20%, 25%, and 35-60% in 1% steps.

Larger roll-offs reduce the carrier peak-to-average power ratio, which reduces signal distortion, thereby substantially easing smallsat transmitter size, weight and power design constraints

LNB 10MHz Reference Via IFL cable; $10 \text{MHz} \pm 0.01 \text{ppm}$; $2 \text{dBm} \pm 2 \text{dB}$ (complies with both 0 dBm + 3 dB) and 3 dBm + 3 dB)

LNB Voltage Programmable 13V, 15V, 18V, 20V or 24V DC to LNB via

IFL cable; maximum 0.75A

Included Network Management

Web browser user interface support provided standard. SNMP & command line interfaces support development of third-party user interfaces. The following network control application options is available

Q-NET™ Navigator

Allows all modems and third-party network devices to be fully controlled through a single application. It provides an easy-to-navigate site map, summary status reporting, etc. Provided as standard, free of charge

Ethernet: Standard Features

IPv4/IPv6 Dual IPv4/IPv6 TCP/IP supporting IPv4/ IPv6 bridging

and routing

DHCP client for automatic allocation of M&C IP address

SNMP v1, v2c & v3

Web Server Modem web server M&C interface (including built-in

tools listed under Test Facilities)

IP Metrics Tx, Rx throughput (bps, pps) graphs; dropped, errored

packet counts

Ethernet MTU All

All packets generated by the demodulator will conform

Size to the standard MTU of 1500 bytes

Forward Error Correction

 $\textbf{Note:} \ \ \textbf{Viterbi} \ \ \textbf{\&} \ \ \textbf{Reed-Solomon} \ \ \textbf{can} \ \ \textbf{be} \ \ \textbf{used} \ \ \textbf{independently} \ \ \textbf{of} \ \ \textbf{each} \ \ \textbf{other} \\ \textbf{as} \ \ \textbf{required}$

CCSDScompliant Viterbi & Viterbi: BPSK, QPSK & OQPSK 1/2, 2/3, 3/4,5/6, 7/8

Reed-Solomon:

Viterbi &Symbols per codeword: 255Reed-SolomonError correction values: 8 θ 16

Codes include (255, 223) & (255, 239) plus shortened

codeblocks

Interleaver depth: 1

Intelsatcompliant Viterbi & Reed-Solomon (including custom settings) Viterbi: BPSK, QPSK & OQPSK 1/2, 3/4, 7/8

Reed-Solomon:

A codeword consists of k data symbols + (n - k) parity symbols, where (n - k)/2 symbol errors per codeword can be corrected.

Value of n: 60 to 255 symbols

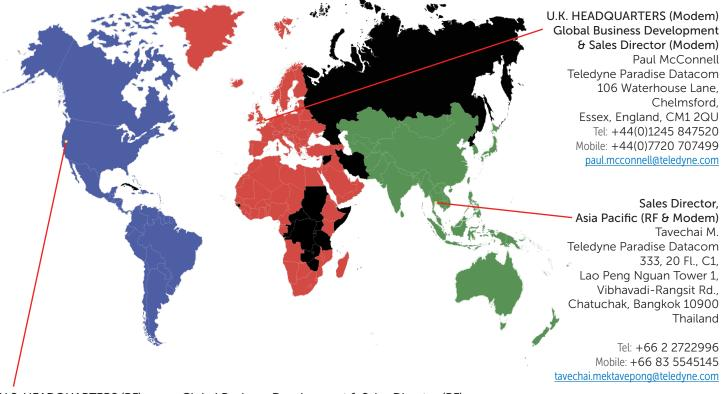
Value of k: 40 to 253 symbols in steps of 2 where the current range is restricted to between n-2 and n-20

Interleaver depth: 4 & 8

Ordering: QubeFlex Satellite Modem

Standard Features		Description					
Base Modem		2.4kbps to 2.048Mbps Tx/Rx CCSDS/Intelsat modem 4-port Gigabit Ethernet switch for modem control and satellite traffic; includes all features described under Ethernet Standard Features CCSDS & Intelsat Forward Error Correction as described under Forward Error Correction IF operation: 50 to 180MHz L-band/S-band operation (standard): 950 to 2450MHz; high-stability 10MHz reference Doppler limits (standard): ±255kHz, ±2.1kHz/s Carrier roll-offs (standard): 5%, 10%, 15%, 20%, 25%, 35% Test facilities: includes all features described under Test Facilities AC mains input					
Optional Features							
Extend Data Rate	0	 5Mbps data rate: Extends base operation to 5Mbps (CCSDS Viterbi/Reed-Solomon) 10Mbps data rate: Extends 5Mbps operation to 10Mbps (CCSDS Viterbi/Reed-Solomon) 25Mbps data rate: Extends 10Mbps operation to 25Mbps (CCSDS Viterbi/Reed-Solomon) 50Mbps data rate: Extends 25Mbps operation to 50Mbps (Supports CCSDS Viterbi/Reed-Solomon to 50Mbps) 					
Terrestrial Interfaces	0	Serial EIA-530 interface: Supports RS422/X.21/V.35/RS232; 25-pin D-type female connector; maximum data rate for RS232 is 100kbps and for all the others is 10Mbps High-speed LVDS serial interface: 25-pin D-type female connector; maximum data rate is 50Mbps					
Extended Doppler	Ö	Extends base modem Doppler limits from ±255kHz, ±2.1kHz/s to ±700kHz, ±9kHz/s					
Extended Roll-offs	0	Extends base modem carrier roll-offs to include up to 60% roll-off (selectable in 1% increments)					
DC Input	0	48V DC: K3025 48V DC primary power input (in place of 100 to 240V AC input)					

Global Sales Offices



U.S. HEADQUARTERS (RF) Teledyne Paradise Datacom 11361 Sunrise Park Drive Rancho Cordova, CA 95742 sales@paradisedata.com

Global Business Development & Sales Director (RF) Timothy Sheerin, (508) 273-5902 timothy.sheerin@teledvne.com

Sales Director, Eastern U.S. & Latin America (RF) John O'Grady, (848) 220-6464 john.ogrady@teledyne.com

Sales Director, Western U.S. & Canada (RF & Modem) Bruce Grieser, (480) 444-9676 bruce.grieser@teledyne.com

Teledyne Paradise Datacom reserves the right to change specifications of products described in this document at any time without notice and without obligation to notify any person of such changes.

Refer to the website or contact Sales or Customer Support for the latest product information. The modem is classified ECCN 5A991.b.4 and is subject to U.S. Department of Commerce export control. Export, re-export or diversion contrary to U.S. law is prohibited.



& Sales Director (Modem)

106 Waterhouse Lane,

Essex, England, CM1 2QU Tel: +44(0)1245 847520 Mobile: +44(0)7720 707499 paul.mcconnell@teledyne.com

Asia Pacific (RF & Modem)

Lao Peng Nguan Tower 1, Vibhavadi-Rangsit Rd.,

Paul McConnell

Chelmsford,

Sales Director,

Tavechai M.

Thailand

333, 20 Fl., C1,

Tel: +66 2 2722996 Mobile: +66 83 5545145